# Opinion Mining Summarization and Automation Process: A Survey

Sundas Naqeeb Khan<sup>#</sup>, Nazri Mohd Nawi<sup>#</sup>, Mahmud Imrona<sup>\*</sup>, Asim Shahzad<sup>#</sup>, Arif Ullah<sup>#</sup>, Atta-ur-Rahman<sup>\$</sup>

<sup>#</sup>Faculty of Computer Science and Information Technology, UniversitiTun Hussein Onn Malaysia, 86400, Johor, Malaysia E-mail: nazri@uthm.edu.my

<sup>\*</sup>School of Computing, Telkom University, 40257 Bandung, West Java, Indonesia

<sup>\$</sup>Department of Computer Science, College of Computer Science and Information Technology, Imam Abdulrahman Bin Faisal University, P.O. Box 1982, Dammam, Kingdom of Saudi Arabia E-mail: aaurrahman@iau.edu.sa

*Abstract*—In this modern age, the internet is a powerful source of information. Roughly, one-third of the world population spends a significant amount of their time and money on surfing the internet. In every field of life, people are gaining vast information from it such as learning, amusement, communication, shopping, etc. For this purpose, users tend to exploit websites and provide their remarks or views on any product, service, event, etc. based on their experience that might be useful for other users. In this manner, a huge amount of feedback in the form of textual data is composed of those webs, and this data can be explored, evaluated and controlled for the decision-making process. Opinion Mining (OM) is a type of Natural Language Processing (NLP) and extraction of the theme or idea from the user's opinions in the form of positive, negative and neutral comments. Therefore, researchers try to present information in the form of a summary that would be useful for different users. Hence, the research community has generated automatic summaries from the 1950s until now, and these automation processes are divided into two categories, which is abstractive and extractive methods. This paper presents an overview of the useful methods in OM and explains the idea about OM regarding summarization and its automation process.

Keywords- opinion mining; natural language processing; automation summaries; summarization; decision making.

### I. INTRODUCTION

The concept of data mining is drawing popularity in the world of computer science with the passage of time. It is the incorporation of quantitative methods, which are called mathematical methods used in the process of mining the usage patterns and trends in the historical and temporal data. These mathematical methods may include some of the mathematical equations, algorithms, prime methodologies, traditional logistical regression and neural networks [1]. Data mining is the procedure of categorization of the large set of data. It is to classify the trends and solve the problems of the data according to the data analysis [2]. Four stages of data mining are shown in Fig. 1.

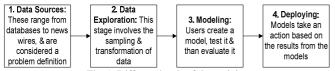


Fig. 1 Different levels of data mining

A method in which a statement is divided into small parts and learns from those parts perform and communicate to one another known as analysis [3]. Analysis of human behavior according to their textual contents is called Opinion Mining (OM). It is a type of Natural Language Processing (NLP) to examine the temper of the public about a product or a service [4], [5]. OM sometimes is called Sentiment Analysis (SA), which involves building a system to collect and categorize opinions about a product or a service. SA is a predecessor to the field of OM in which it examines how people feel about a given topic (positive, negative, and neutral). SA aims to determine the attitude of a speaker, writer, or another subject concerning some topic or the overall textual polarity or emotional reaction to a document, interaction or event.

The purpose of OM is to generate the opinions from the textual form of data. Many organizations spend their money and resources to search for the opinions and SA. Similarly, everyone including organizations and individuals wants to know about the opinions of the public for a specific product, service, problem, event, etc. This kind of survey is beneficial for research. Therefore, the data collection process is more comfortable due to different available sources such as blogs, web forums, discussion platforms, comment boxes, etc. Information and knowledge discovery extraction is the key area of research. Web data has the dynamic nature due to this reason, and the extraction of that type of data is a difficult task.

With the passage of time, according to the updating processes, data is a change for every new transaction and web usage for every field of applications. Therefore, one of the significant web applications is to collect user opinions from different sources, and after this extraction process, presentation of performance is useful for information. Over 75,000 blogs build up on a daily basis with approximately 1.2 million new upcoming posts. In the modern world, the 40% population believes in opinions, reviews, and recommendations collected from diverse sources [6].

In textual format data, the automatic recognition process plays an important rule. Different organizations and companies are paying attention to this issue on how to know about the public demand. This is the focal point and that point related to the opinions. So, available sources used for regular compilation of customer reviews regarding a product or service. According to these reviews, companies make sure that the public opinions about their product or service in term of good or bad aspects. In business aptitude, classification of every opinion according to the features of the product play significant rule like the quality of a product, the order of a product, and the integrity of the product [7]. Summarization is entirely different from the classical text. In contrast, OM relies on the aspects of a product while the reviewers give their opinions in the positive or negative sense [8].

OM used in every field of life such as government matters, recommendation policies, citation criteria, human behavior with machines and inspiration of computer behavior [9]. In

the same way, extraction of information is a useful process to search the different levels of exactness and exclusiveness [10]. This paper presents a review of different methods and approaches used in the process of OM and opinion summarization.

The remaining part of this paper organized as follows. Firstly, the literature review will explain briefly on text classification. Secondly, we give the evaluation process of this research. Finally, we sum up experimental results base of discussion and conclusion. These parts are discussed subsequently.

# II. MATERIAL AND METHOD

This section describes a brief overview of OM that had been discussed by different researchers. OM keeps four types of issues, which are shown in Fig. 2. These issues related to dimensions of the words or sentences, sources like where the researchers get the data for their experiments, set the record as target and summary of the data.

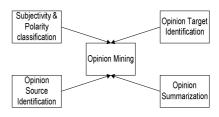


Fig. 2 Opinion mining tasks

Previously, many OM techniques proposed by different researchers with multilingual based work. Table 1 describes the degree of automation regarding automatic and semiautomatic with some supervised, unsupervised and semisupervised classifiers in which heterogonous form highlighted.

Degree of automation	Opinion classification approaches	Objectives	Domain	Language
	Support Vector Machine [11]	Term weighting	Movies	English
A	Neural Networks & Support Vector Machine [12]	Sentiment words and microblogging lexicon	Music	English
Automatic	Support Vector Machine [13]	Term weighting	Products & Movies	English
	Ontology-based & dictionary-based [14]	Sentiment words	Independent	English & Spanish
	Conditional Random Fields (CRFs) [15]	Combination of manual and self-tagging	Products	English
	Different opinion classifiers [16]	Sentiment words	Products	English
	Dictionary-based [17]	Sentiment adjectives	Products	English
Semi-automatic	Third party sentiment analysis service [18]	Sentiment words	Products	English
	Support Vector Machine & Unsupervised based [19]	Sentiment words	Movies	English & Spanish
	Stepwise rules, Decision Tree & Support Vector Machine [20]	Sentiment words and microblogging lexicon	Products	English
	Support Vector Machine [21]	Sentiment words, n- gram, term weighting	Hotel Product	Chinese

TABLE 1 OPINION MINING SYSTEMS

Text summarization has divided into two types such as single-document and multi-document summarization [22]-[23]. Due to the redundancy problem, multi-document summarization is a very complicated task as compare to single-document summarization. Therefore, Carbonell reduces the redundancy issue with Maximal Marginal Relevance (MMR) approach [24]. Another researcher works on this problem and gives the solid solution with the help of similarity measures [25].

Numerous researchers work on multi-document summarization and try to improve the accuracy rate regarding automatic summarization process [26]–[31]. Previously, a variety of approaches provides the solutions to text summarization problems on different levels as mentioned in Fig. 3. These text summarization problems are further divided into four main types and so on. Fig. 3 shows the hierarchical structure of the text summarization problem solution methods, tasks, generic and specific types.

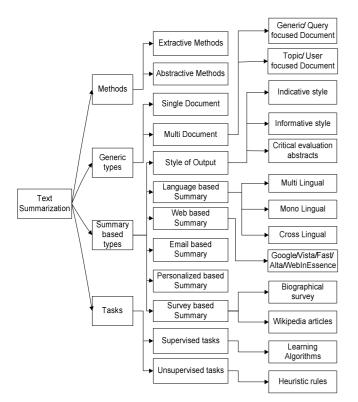


Fig. 3 Taxonomy of text summarization

#### III. RESULTS AND DISCUSSION

The focus of this research is to review the previous process of text classification regarding extractive and abstractive forms in which study the existing and developed approaches with their datasets and performing measures.

Text classification is divided into two parts extractive and abstractive levels. In the evaluation process, the abstractive level keeps the initial understanding on the subject of the notion about any data and generates the abstract summary of the text, which is extensive level NLP. On the other hand, extractive level obtains the relevancy between the selected sentences and the original documents with learning algorithms that used for the training of different classifiers. This research will focus on the area research on OM approaches and describe the summarization of documental opinions from users. The focus of this summarization has mined ideas from the reviews along resultant opinion directions. Intensity features dig out the entities and work on the dimensions. With the help of opinion strength, dimensions give a summary through ranking [32]-[33]. Table 2 shows the process of evaluation which researchers used for opinion summarization.

 TABLE II

 LEVELS OF EVALUATION PROCESS

Levels	Explanation
Abstractive	For opinion summarization, Carenini [34] present and compare two traditional techniques. Because of MEAD, researchers [35] give a sentence extraction method for multi-documental summarization, and it cannot provide quantitative measurement. Based on aspect level sentiment analysis, the performance of language generation method is better and find out the aggregate. Lastly, a generator of evaluative arguments provides the summary [36]. Researchers [37] examined the outcomes of human evaluation for summarizers, and they present an improved idea of multiple summarizers. Gerani [38] considered speech configuration and present a method for product reviews. First parsing performs than after that changing in trees, and each leaf keeps feature words, those trees generate a directed graph. In that graph, every node indicates a feature; each edge indicates a relation and that relation show the variation of selection by PageRank algorithm. Based on features and relations, a framework is present for summaries.
Extractive	Nishikawa et al. [39] present optimization issue in the graph. According to a graph, every node indicates a sentence while the proposed algorithm builds a route that routes touch every node. Objective function represents the summation of text scores that calculate the rationality among sentences with their features.

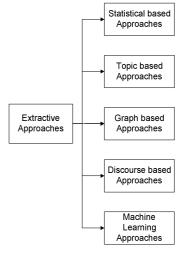


Fig. 4 Different stages of extractive approaches

Extractive approaches focused on source documents for text summarization process and got the summary of that source document as a resultant. As can be seen in Fig. 4, there are five different categories of extractive approaches and they present their importance for the specific tasks. Next section will discuss further on these categories together with their working style.

# A. Category-1: Statistical based Approaches

The nature of statistical approaches is independent in which concerning area of the extraction are sentences and words of the original document. These techniques are independent so that is why they do not require any supplementary or multifarious information associated to the language regarding statistical aspects such as sentence location, optimistic and non-optimistic reserved words, sentence similarity, comparative sentence length, numerical data and appropriate noun in the sentence, sentences thick pathway, aggregated similarity, etc. After this, high acquire commutated, and the calculated sentence is helping to generate a good summary [23], [40]. Fig. 5 shows multiple steps of statistical approaches used for the extractive process of text summarization.

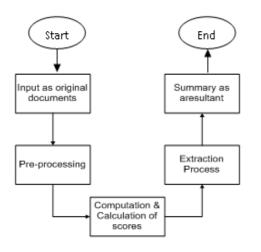


Fig. 5 Automatic extractive process by using statistical methods

# B. Category-2: Topic-based Approaches

The document area under discussion is known as the topic in which all the written material shows the description of the manuscript. Establishment of topic design is the main idea related to procedures, which appear recurrently [41]. Representation of the topic is further divided into five sections, which are shown in Fig. 6. Where input firstly was selected as text content than extract topics from that contents where an enhanced feature are important for topic signatures. Then next step shows the thematic signature extraction where the thematic signature is detected in contents and it help the researcher to design the model easily. Finally, the process produces the templates related to topic representation. Once the process completes, it then produces a full-enhanced topic representation about text contents.

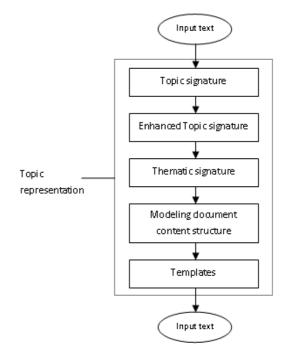


Fig. 6 Classification of topic representation

#### C. Category-3: Graph-based Approaches

In these approaches, sentences or words show in nodes form while semantics representation is in edges form. Fig. 7 shows multiple levels of graphical approaches used for an extractive process of text summarization.

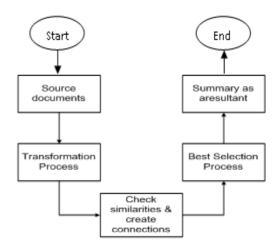


Fig. 7 The automatic extractive process by using graphical methods

#### D. Category-4: Discourse-based Approaches

This method determines the relationships in the form of links between words or sentences. In the field of estimation in linguistics, Mann and Thompson represent a Rhetorical Structure Theory (RST) in which first input consider text than divide this text into small units called elements with RST that have two basic rules generated for processing. The first rule is about the consistent text, which keeps small parts of the text, and these parts associated with links. Second rule examination of the links for checking the performance of the structure [42]. Rhetorical Structure Theory (RST) basic rules are represented in Fig. 8.

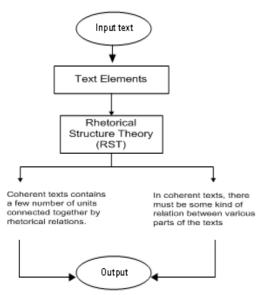


Fig. 8 Rhetorical Structure Theory in discourse method

#### E. Category-5: Machine Learning based Approaches

This approach used machine learning in the tracking of words while divided them into three broad categories such as supervised, unsupervised and semi-supervised approaches. Under these categories, Fattah and Ren used regression [23], Decision Trees (DTs), Multi-Layer Perceptron (MLP), and after this, they extend their work according to the Support Vector Machine (SVM) and Naïve Bayes (NB) classifiers for this purpose [43]. Here we show the hierarchy of machine learning approaches in Fig. 9.

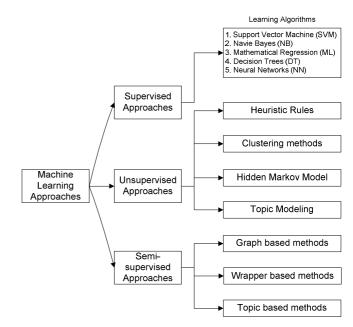


Fig. 9 Approaches used for the extractive process based on machine learning

Among compressive methods, numerous researchers had focused their work on extractive text summarization. The primary purpose of these methods is to transform a significant sentence into a small one, which is grammatically correct while this sentence keeps the main part of the text. In this section, this research compares between yearly approaches and then sum up with their needs. Table 3 shows the classification results regarding extractive text summarization approaches.

Author Name	Existing approaches	Developed approach	Dataset	Measures
Ouyang et al. [44]	Typical sequential summarization system	Documents summarization according to the selection of sentences	DUC 2004, DUC 2005, DUC 2006 and DUC 2007	ROUGE-1 and ROUGE-2
Ferreira et al. [45]	Fifteen methods of sentence scoring	Used scoring algorithms for sentence evaluation	CNN dataset for news articles, blog summarization dataset for blogs and SUMMAC dataset for articles context	ROUGE used for Quantitative while Qualitative assessment was carried out by four people
Baralis et al. [46]	Thirty-five summarizers submitted to DUC 2004, eight summaries made by humans, two open source text summarizers: OTS, Texlexan & ItemSum	According to the GRAPHSUM summarizer, find out correlations between multiple words	DUC 2004 and five real-life collections of news document	ROUGE-2 and ROUGE- SU4
Lloret and Palomar [47]	LEAD-BASED, RANDOM, MEAD-CoSim, MEAD- MMR	To solve redundancy issue with the help of multiple stages of language analysis	DUC 2002, DUC 2003 and DUC 2004	ROUGE-1, ROUGE-2, and ROUGE-L
Alguliev et al. [48]	Dumbest, Random, FGB, NMF, LSA, BSTM, LexRank, Centroid, MCKP, WFS-NMF and WCS	In multiple documents, evolutionary algorithm used for optimization	DUC 2002 and DUC 2004	ROUGE-1, ROUGE-2, ROUGE-L, and ROUGE-SU
Fattah [43]	Lead Baseline approach, Unified Rank, Position Rank, Two Stage Rank and CLASSY's guided	Hybrid machine learning model used for multiple document summarization	DUC 2002	ROUGE-1

 TABLE III

 Recent Automatic Extractive Text Summarization Approaches

	summarization			
Yang et al. [49]	Interactive, Integrated, Context-based, LSA-based, WordNet-based and Word- based summarization model	For theme-based summarization, ranking algorithm used to get better clustering method by using sentences	DUC 2004 and DUC 2007	Modularity measure, ROUGE-1, ROUGE-2 and ROUGE–SU4
Ferreira et al. [50]	DUC 2002 systems (System 24, System 19, System 20, System 29, System 28) with 200word summary	For multiple documents, summarization performed by statistical and linguistic based methods	DUC 2002	F-measure
Glavaš and Šnajder [51]	For IR, TF–IDF Vector Space Model, Hiemstra Language Model and two probabilistic models: DRF_BM25 and In_expC2 used. For summarization, best and median performing Models used.	For multiple documents, Information Retrieval (IR) process through event graphs	Mixed queries about topic & its specific collection for IR while for summarization, DUC 2002 and DUC 2004 used	Mean Average Precision (MAP) for IR. For summarization, ROUGE-1, and ROUGE-2
Mendoza et al. [52]	Unified Rank, DE, FEOM, NetSum, CRF, QCS, SVM and Manifold Ranking	For single document, genetic operators used with guided local search	DUC 2001 and DUC 2002	ROUGE-1 and ROUGE-2
Tzouridis et al. [53]	Random, Shortest, Yen, Filippova, Boudin and Morin	Learning approach used for related sentences	RSS feeds of 6 major news sites and news headlines in sports, technology and business	ROUGE-1, ROUGE-2, ROUGE-W, BLEU-1, BLEU-2, and BLEU-3
Kaljahi et al. [54]	Classic1K, 5K, 1K+5K, and SelfT	Semantic Role Labelling (SRL) among nominal resources	A datasets and delivery report of Classic project	Precision, Recall and F1- measure
\Kikuchi et al. [55]	Sentence selection, EDU selection, LEADED and LEADsnt	Nested tree structure used for single document summarization	RST Discourse Treebank	ROUGE-1
Fang et al. [56]	For text summarization, DSDR, Bud-sub and Sub- SVM. For image summarization, unsupervised methods like AP, k-medoids and DL	Topic-aspect summarization by selection of groups	For text summarization, DUC 2003 and DUC 2004. For image summarization, NUS-Wide dataset	ROUGE-1 and ROUGE- L for text summarization and Jensen-Shannon Divergence for image summarization
Heu et al. [57]	System-NIST, Doc HITS, Cluster HITS, System-can List1, System-LIPN1 and System-VenessTeam1	For multiple documents, social Folksonomy performed through semantic analysis	TAC 2008 and TAC 2009	ROUGE-2 and ROUGE- SU4
Liu et al. [58]	Random, Lead LSA and DSDR	For multiple documents, two-level sparse representation model used	DUC 2006 and DUC 2007	ROUGE-1, ROUGE-2, and ROUGE-SU4
Li et al. [59,60]	Random,Lead,MEAD,DSDR-non,MDS-Sparse+div,andMDS-Sparse-div	Sparse coding-based reader aware system used for multiple documents	Own created dataset having 37 topics and DUC 2006 and DUC 2007	ROUGE-1, ROUGE-2 and ROUGE-SU4
Parveen and Strube [61]	Lead, Random, MMR and Text Rank	Non-redundant and local coherent issues solved by graph-based methods	PLOS Medicine dataset and DUC 2002	Human judgments for coherence, ROUGE- SU4, ROUGE-1and ROUGE-2
Yao et al. [62]	Lead, MatrixFacto., DsRQ, BI-PLSA, Multi Modal., DSDR, Sparse model, PEER 24 and PEER 15, CLASSY04	Compressive document summarization with the help of sparse optimization	DUC 2006 and DUC 2007	ROUGE-1, ROUGE-2 and ROUGE-SU4
Bairi et al. [63]	Amdocs KMed docs, KMed topics and LDA docs	Sub modular Mixtures used for multi-document of topics	About 8000 Wikipedia disambiguation pages	Jaccard Index, F1- measure and NMI
Kedzie et al. [64]	Clustering baselines like Affinity Propagation, Hierarchical Agglomerative and Rank by Salience	Disaster Summarization through prediction of salient updates	2014 TREC KBA Stream Corpus, 2013 and 2014 TREC Temporal Summarization Track data	ROUGE-1, ROUGE-2, Expected Gain and Comprehensiveness

Hong et al. [65]	ICSISumm, DPP, RegSum, R2N2_ILP, Prorsum, Cluster	Summarizing multiple documents by joining the	DUC 2001, DUC 2002, DUC 2003, DUC 2004	ROUGE-1 and ROUGE-2
	CMRW	systems	and TAC 2008, 2009	
Yao et al. [66]	PBES, Baseline (EN),	Phrase-based compressive	DUC 2001 with manual	ROUGE-1, ROUGE-2,
	Baseline (CN), CoRank and	cross-language	translation of reference	ROUGE-W, ROUGE-L
	Baseline (comp)	summarization	summaries into Chinese	and ROUGE-SU4

With the help of source document, abstractive text summarization generates a summary like abstract while the base of this abstract is opinions or concepts, which are present in another form. This process includes the requirement of NLP and it is more difficult as compare to extractive process. While Table 4 provides an overview related to abstractive text summarization approaches.

RECENT AUTOMATIC ABSTRACTIVE TEXT SUMMARIZATION APPROACHES					
Author Name	Existing approaches	Developed approach	Dataset	Measures	
Lloret and Palomar [47]	Human perspective medicine journals	COMPENDIUM, a text summarizer for generation of abstracts of research papers	Biomedical field papers dataset	ROUGE-1	
Gupta [67]	Machine learning based mathematical regression	A hybrid algorithm for multi lingual text documents	Select nine features with numerical data	Compression rate, F- measure	
Khan et al. [68]	Genetic and ranking algorithm,	Semantic Role Labelling (SRL) based abstractive summarization of multiple documents	DUC 2002	Mean Coverage Score and Average Precision	
Banerjee et al. [69]	Word graph structure and K- nearest path	Integer Linear Programming (ILP) based multi sentence compression	DUC 2004 and DUC 2005	ROUGE-2, ROUGE- SU4 and ROUGE-L	
Bing et al. [70]	Integer linear optimization model	Phrase selection for multi documents	TAC 2011 dataset	Automated pyramid evaluation metric	
Rush et al. [71]	Contextual input encoder	Neural attention model	Giga word Dataset, with DUC 2004	ROUGE	
Ouida et al. [72]	mRMR approach and k- Medoids algorithm	A proposed sentence extraction algorithm proposed	TAC Multiling 2011 dataset	ROUGE and MeMoG	

TABLE IV

Automatic summarization is a necessary step for summary assessment because besides generating a summary of the input document, the system can also evaluate that summary, due to certain reasons such as limitation and association. It is a demanding assignment for human to recognize the correct information provided in summary from the original text. Knowledge keeps modifications concerning their rationale behavior, so automatic summary generation is very tricky. Fig. 10 shows the hierarchy about the summary generation through extractive or abstractive levels and some arrangement that has been kept for summary assessment measures.

There are two possible options for examining this question in term of extrinsic assessment and intrinsic assessment. First is the extrinsic assessment for generation of summary, where the quality of the generated summary is determined and its effects on other jobs like text categorization, retrieval of important text and a list of question answers, etc. These assessments are divided into two further parts such as relevance assessment and reading comprehension. On the other hand, in intrinsic assessment, the quality check is a comparison between the machinegenerated summary with the human-generated summary. The main issue that always been asked by most researchers is choosing the best way to examine the performance of text summarization. In which many criteria need to consider and evaluate in order to choose the best assessment measures.

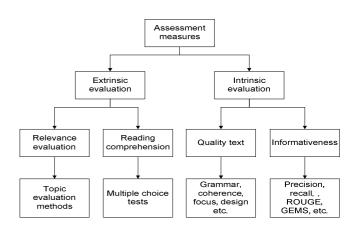


Fig. 10 Classification of summary assessment measures

# IV. CONCLUSION

In this era, text summarization in OM is becoming the hottest area of research. This paper focuses on summarizing the researcher's work and their pros and cons in OM. This research provides a good start for new researchers in the field of OM. An overview of extractive and abstractive text summarization approaches and advancement in the methods are categorized. A comparison between extractive and abstractive text summarization categories along with their baseline approaches, datasets, calculated methods, and measures in detail, is presented.

Based on this study, text summarization still need many studies and more enhancements in the current approaches to addressing new features like semantics (related to words and sentences), modification in the categories of the summaries generation, linguistic methods, improvement in coherent summary contents, advancements in summary assessment processes and so on. Hopefully, this paper will help researchers in improving those limitations, and more future research could be dedicated to these problems.

#### ACKNOWLEDGMENTS

The authors would like to thank Universiti Tun Hussein Onn Malaysia (UTHM) Ministry of Higher Education (MOHE) Malaysia for financially supporting this Research under Trans-Disciplinary Research Grant Scheme (TRGS) vote no. T003.

#### REFERENCES

- [1] Aggarwal, C. C. (2015). Data mining: the textbook. Springer.
- [2] Wu, X., Zhu, X., Wu, G. Q., & Ding, W. (2014). Data mining with big data. IEEE transactions on knowledge and data engineering, 26(1), 97-107.
- [3] Khan, S. N., Nawi, N. M., Shahzad, A., Ullah, A., Mushtaq, M. F., Mir, J., & Aamir, M. (2017). Comparative Analysis of Heart Disease Prediction. JOIV: International Journal of Informatics Visualization, 1(4-2), 227-231.
- [4] Pang, B., & Lee, L. (2008). Opinion mining and sentiment analysis. Foundations and Trends® in Information Retrieval, 2(1-2), 1-135.
- [5] Liu, B. (2012). Sentiment analysis and opinion mining. Synthesis lectures on human language technologies, 5(1), 1-167.
- [6] [6] Pang, B., & Lee, L. (2008). Opinion mining and sentiment analysis. Foundations and Trends® in Information Retrieval, 2(1–2), 1-135.
- [7] Hu, M., & Liu, B. (2004, July). Mining opinion features in customer reviews. In AAAI (Vol. 4, No. 4, pp. 755-760).
- [8] Mali, K., & Mitra, S. (2003). Clustering and its validation in a symbolic framework. Pattern Recognition Letters, 24(14), 2367-2376.
- [9] Liu, B. (2007). Web data mining: exploring hyperlinks, contents, and usage data. Springer Science & Business Media.
- [10] Grimes, S. (2008). Sentiment Analysis: Opportunities and Challenges. Beye Network.
- [11] Deng, Z. H., Luo, K. H., & Yu, H. L. (2014). A study of supervised term weighting scheme for sentiment analysis. Expert Systems with Applications, 41(7), 3506-3513.
- [12] Ghiassi, M., Skinner, J., & Zimbra, D. (2013). Twitter brand sentiment analysis: A hybrid system using n-gram analysis and dynamic artificial neural network. Expert Systems with Applications, 40(16), 6266-6282.
- [13] Saleh, M. R., Martín-Valdivia, M. T., Montejo-Ráez, A., & Ureña-López, L. A. (2011). Experiments with SVM to classify opinions in different domains. Expert Systems with Applications, 38(12), 14799-14804.
- [14] Penalver-Martinez, I., Garcia-Sanchez, F., Valencia-Garcia, R., Rodriguez-Garcia, M. A., Moreno, V., Fraga, A., & Sanchez-Cervantes, J. L. (2014). Feature-based opinion mining through ontologies. Expert Systems with Applications, 41(13), 5995-6008.
- [15] Chen, L., Qi, L., & Wang, F. (2012). Comparison of feature-level learning methods for mining online consumer reviews. Expert Systems with Applications, 39(10), 9588-9601.
- [16] Cruz, F. L., Troyano, J. A., Enríquez, F., Ortega, F. J., & Vallejo, C. G. (2013). 'Long autonomy or long delay?'The importance of domain in opinion mining. Expert Systems with Applications, 40(8), 3174-3184.
- [17] Eirinaki, M., Pisal, S., & Singh, J. (2012). Feature-based opinion mining and ranking. Journal of Computer and System Sciences, 78(4), 1175-1184.

- [18] Kontopoulos, E., Berberidis, C., Dergiades, T., & Bassiliades, N. (2013). Ontology-based sentiment analysis of twitter posts. Expert systems with applications, 40(10), 4065-4074.
- [19] MartíN-Valdivia, M. T., MartíNez-CáMara, E., Perea-Ortega, J. M., & UreñA-LóPez, L. A. (2013). Sentiment polarity detection in Spanish reviews combining supervised and unsupervised approaches. Expert Systems with Applications, 40(10), 3934-3942.
- [20] Min, H. J., & Park, J. C. (2012). Identifying helpful reviews based on customer's mentions about experiences. Expert Systems with Applications, 39(15), 11830-11838.
- [21] Zhai, Z., Xu, H., Kang, B., & Jia, P. (2011). Exploiting effective features for Chinese sentiment classification. Expert Systems with Applications, 38(8), 9139-9146.
- [22] Zajic, D. M., Dorr, B. J., & Lin, J. (2008). Single-document and multi-document summarization techniques for email threads using sentence compression. Information Processing & Management, 44(4), 1600-1610.
- [23] Fattah, M. A., & Ren, F. (2009). GA, MR, FFNN, PNN and GMM based models for automatic text summarization. Computer Speech & Language, 23(1), 126-144.
- [24] Carbonell, J., & Goldstein, J. (1998, August). The use of MMR, diversity-based reranking for reordering documents and producing summaries. In Proceedings of the 21st annual international ACM SIGIR conference on Research and development in information retrieval (pp. 335-336). ACM.
- [25] Sarkar, K. (2010). Syntactic trimming of extracted sentences for improving extractive multi-document summarization. J. Comput, 2, 177-184.
- [26] Tao, Y., Zhou, S., Lam, W., & Guan, J. (2008, December). Towards more effective text summarization based on textual association networks. In Semantics, Knowledge, and Grid, 2008. SKG'08. Fourth International Conference on (pp. 235-240). IEEE.
- [27] Wan, X. (2008). Using only cross-document relationships for both generic and topic-focused multi-document summarizations. Information Retrieval, 11(1), 25-49.
- [28] Wang, D., Zhu, S., Li, T., Chi, Y., & Gong, Y. (2011). Integrating document clustering and multi-document summarization. ACM Transactions on Knowledge Discovery from Data (TKDD), 5(3), 14.
- [29] Wang, C., Long, L., & Li, L. (2008a, October). HowNet based evaluation for Chinese text summarization. In Natural Language Processing and Knowledge Engineering, 2008. NLP-KE'08. International Conference on (pp. 1-6). IEEE.
- [30] Wang, D., Li, T., Zhu, S., & Ding, C. (2008b, July). Multi-document summarization via sentence-level semantic analysis and symmetric matrix factorization. In Proceedings of the 31st annual international ACM SIGIR conference on Research and development in information retrieval (pp. 307-314). ACM.
- [31] Wang, D., Zhu, S., Li, T., & Gong, Y. (2009, August). Multidocument summarization using sentence-based topic models. In Proceedings of the ACL-IJCNLP 2009 Conference Short Papers (pp. 297-300). Association for Computational Linguistics.
- [32] Hu, M., & Liu, B. (2004, August). Mining and summarizing customer reviews. In Proceedings of the tenth ACM SIGKDD international conference on Knowledge discovery and data mining (pp. 168-177). ACM.
- [33] Hu, M., & Liu, B. (2006, July). Opinion extraction and summarization on the web. In AAAI (Vol. 7, pp. 1621-1624).
- [34] Carenini, G., Cheung, J. C. K., & Pauls, A. (2013). Multi -Document Summarization Of Evaluative Text. Computational Intelligence, 29(4), 545-576.
- [35] Radev, D. R., Teufel, S., Saggion, H., Lam, W., Blitzer, J., Qi, H. ... & Drabek, E. (2003, July). Evaluation challenges in large-scale document summarization. In Proceedings of the 41st Annual Meeting of Association for Computational Linguistics-Volume 1 (pp. 375-382). Association for Computational Linguistics.
- [36] Carenini, G., & Moore, J. D. (2006). Generating and evaluating evaluative arguments. Artificial Intelligence, 170(11), 925-952.
- [37] Lerman, K., Blair-Goldensohn, S., & McDonald, R. (2009, March). Sentiment summarization: evaluating and learning user preferences. In Proceedings of the 12th Conference of the European Chapter of the Association for Computational Linguistics (pp. 514-522). Association for Computational Linguistics.
- [38] Gerani, S., Mehdad, Y., Carenini, G., Ng, R. T., & Nejat, B. (2014). Abstractive Summarization of Product Reviews Using Discourse Structure. In EMNLP (Vol. 14, pp. 1602-1613).

- [39] Nishikawa, H., Hasegawa, T., Matsuo, Y., & Kikui, G. (2010, August). Opinion summarization with integer linear programming formulation for sentence extraction and ordering. In Proceedings of the 23rd International Conference on Computational Linguistics: Posters (pp. 910-918). Association for Computational Linguistics.
- [40] Ko, Y., & Seo, J. (2008). An effective sentence-extraction technique using contextual information and statistical approaches for text summarization. Pattern Recognition Letters, 29(9), 1366-1371.
- [41] Harabagiu, S., & Lacatusu, F. (2005, August). Topic themes for multi-document summarization. In Proceedings of the 28th annual international ACM SIGIR conference on Research and development in information retrieval (pp. 202-209). ACM.
- [42] Mann, W. C., & Thompson, S. A. (1988). Rhetorical structure theory: Toward a functional theory of text organization. Text-Interdisciplinary Journal for the Study of Discourse, 8(3), 243-281.
- [43] Fattah, M. A. (2014). A hybrid machine learning model for multidocument summarization. Applied Intelligence, 40(4), 592-600.
- [44] Ouyang, Y., Li, W., Zhang, R., Li, S., & Lu, Q. (2013). A progressive sentence selection strategy for document summarization. Information Processing & Management, 49(1), 213-221.
- [45] Ferreira, R., de Souza Cabral, L., Lins, R. D., e Silva, G. P., Freitas, F., Cavalcanti, G. D., ... & Favaro, L. (2013). Assessing sentence scoring techniques for extractive text summarization. Expert systems with applications, 40(14), 5755-5764.
- [46] Baralis, E., Cagliero, L., Mahoto, N., & Fiori, A. (2013). GRAPHSUM: Discovering correlations among multiple terms for graph-based summarization. Information Sciences, 249, 96-109.
- [47] Lloret, E., & Palomar, M. (2013). Tackling redundancy in text summarization through different levels of language analysis. Computer Standards & Interfaces, 35(5), 507-518.
- [48] Alguliev, R. M., Aliguliyev, R. M., & Isazade, N. R. (2013). Multiple documents summarization based on evolutionary optimization algorithm. Expert Systems with Applications, 40(5), 1675-1689.
- [49] Yang, L., Cai, X., Zhang, Y., & Shi, P. (2014). Enhancing sentencelevel clustering with ranking-based clustering framework for themebased summarization. Information sciences, 260, 37-50.
- [50] Ferreira, R., de Souza Cabral, L., Freitas, F., Lins, R. D., de França Silva, G., Simske, S. J., & Favaro, L. (2014). A multi-document summarization system based on statistics and linguistic treatment. Expert Systems with Applications, 41(13), 5780-5787.
- [51] Glavaš, G., & Šnajder, J. (2014). Event graphs for information retrieval and multi-document summarization. Expert systems with applications, 41(15), 6904-6916.
- [52] Mendoza, M., Bonilla, S., Noguera, C., Cobos, C., & León, E. (2014). Extractive single-document summarization based on genetic operators and guided local search. Expert Systems with Applications, 41(9), 4158-4169.
- [53] Tzouridis, E., Nasir, J., & Brefeld, U. (2014). Learning to summarise related sentences. In Proceedings of COLING 2014, the 25th International Conference on Computational Linguistics: Technical Papers (pp. 1636-1647).
- [54] Kaljahi, R., Foster, J., & Roturier, J. (2014, August). Semantic Role Labelling with minimal resources: Experiments with French. In \* SEM@ COLING (pp. 87-92).

- [55] Kikuchi, Y., Hirao, T., Takamura, H., Okumura, M., & Nagata, M. (2014). Single Document Summarization based on Nested Tree Structure. In ACL (2) (pp. 315-320).
- [56] Fang, H., Lu, W., Wu, F., Zhang, Y., Shang, X., Shao, J., & Zhuang, Y. (2015). Topic aspect-oriented summarization via group selection. Neurocomputing, 149, 1613-1619.
- [57] Heu, J. U., Qasim, I., & Lee, D. H. (2015). FoDoSu: multi-document summarization exploiting semantic analysis based on social Folksonomy. Information Processing & Management, 51(1), 212-225.
- [58] Liu, H., Yu, H., & Deng, Z. H. (2015, January). Multi-Document Summarization Based on Two-Level Sparse Representation Model. In AAAI (pp. 196-202).
- [59] Li, C., Liu, Y., & Zhao, L. (2015a). Using External Resources and Joint Learning for Bigram Weighting in ILP-Based Multi-Document Summarization. In HLT-NAACL (pp. 778-787).
- [60] Li, P., Bing, L., Lam, W., Li, H., & Liao, Y. (2015b, April). Reader-Aware Multi-Document Summarization via Sparse Coding. In IJCAI (pp. 1270-1276).
- [61] Parveen, D., & Strube, M. (2015, July). Integrating Importance, Non-Redundancy, and Coherence in Graph-Based Extractive Summarization. In IJCAI (pp. 1298-1304).
- [62] Yao, J. G., Wan, X., & Xiao, J. (2015, June). Compressive Document Summarization via Sparse Optimization. In IJCAI(pp. 1376-1382).
- [63] Bairi, R., Iyer, R. K., Ramakrishnan, G., & Bilmes, J. A. (2015). Summarization of Multi-Document Topic Hierarchies using Submodular Mixtures. In ACL (1) (pp. 553-563).
- [64] Kedzie, C., McKeown, K., & Diaz, F. (2015). Predicting Salient Updates for Disaster Summarization. In ACL (1) (pp. 1608-1617).
- [65] Hong, K., Marcus, M., & Nenkova, A. (2015). System Combination for Multi-document Summarization. In EMNLP(pp. 107-117).
- [66] Yao, J. G., Wan, X., & Xiao, J. (2015). Phrase-based Compressive Cross-Language Summarization. In EMNLP (pp. 118-127).
- [67] Gupta, V. (2013). The hybrid algorithm for multilingual summarization of Hindi and Punjabi documents. In Mining Intelligence and Knowledge Exploration (pp. 717-727). Springer, Cham.
- [68] Khan, A., Salim, N., & Kumar, Y. J. (2015). A framework for multidocument abstractive summarization based on semantic role labeling. Applied Soft Computing, 30, 737-747.
- [69] Banerjee, S., Mitra, P., & Sugiyama, K. (2015, July). Multi-Document Abstractive Summarization Using ILP Based Multi-Sentence Compression. In IJCAI (pp. 1208-1214).
- [70] Bing, L., Li, P., Liao, Y., Lam, W., Guo, W., & Passonneau, R. J. (2015). Abstractive multi-document summarization via phrase selection and merging. arXiv preprint arXiv:1506.01597.
- [71] Rush, A. M., Chopra, S., & Weston, J. (2015). A neural attention model for abstractive sentence summarization. arXiv preprint arXiv:1509.00685.
- [72] Oufaida, H., Blache, P., & Nouali, O. (2015, June). Using Distributed Word Representations and mRMR Discriminant Analysis for Multilingual Text Summarization. In International Conference on Applications of Natural Language to Information Systems (pp. 51-63). Springer, Cham